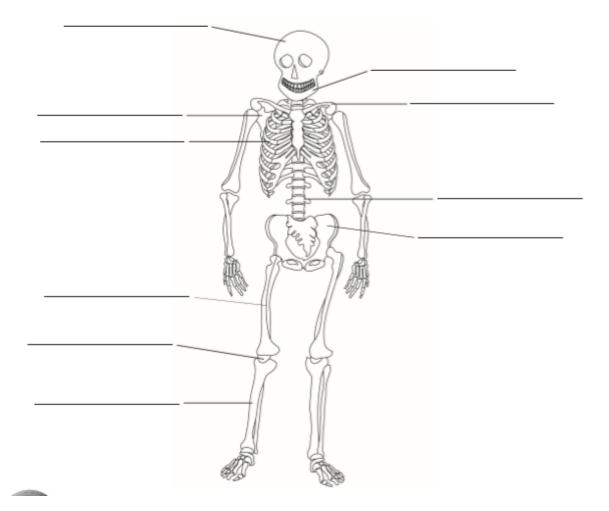
Instructions: Study unit 1 of Cambridge Primary Science 4 and answer the following worksheets.

	ton
Label a skele	ton
Name:	Date:

skull thigh bone rib vertebra knee cap



Worksheet 1.3a

Measuring bones


Name:

Date: _____

Record your bone measurements in this table.

Bone	Length in cm		
	Ме	Teacher	
upper arm bone			
thigh bone			
shin bone			

Use this grid to draw a bar chart to show your results. Draw a bar for each bone that you measured. Label each bar with the person (me or teacher) and the bone (upper arm, thigh, shin).



Person measured

Worksheet 1.3b


Draw a bar chart of bone size

Name:

Date: _____

Virat measured the lengths of the shin bones of some people in his class. These are his results.

Girls	Length of bone in cm	Boys	Length of bone in cm
Mira	24	Nikhil	29
Naima	25	Sanjeev	27
Gita	22	Dinesh	30



1 Draw a bar chart of Virat's results.

Worksheet 1.5

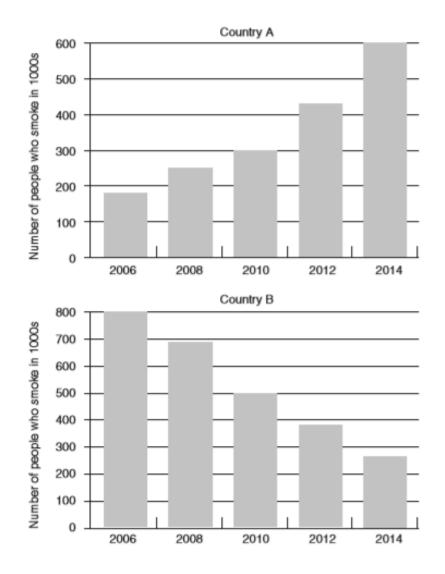
Analyse data on smoking

Name:

Date: _____

In this activity, you will find information from bar charts and identify trends.

Smoking cigarettes can cause health problems. Many countries are trying to get people to stop smoking. The bar charts show information about how many people smoke in country A and country B.



- 1 a In which country did more people smoke in 2006?
 - **b** How many people in that country smoked then?
- 2 a In which country did more people smoke in 2014?
 - b How many people in that country smoked then?
- 3 What pattern can you see in the bar charts?

- 4 Suggest two ways in which the government of a country can help fewer people to smoke.
- 5 a Name the drug found in cigarettes.
 - **b** Explain how this drug can harm people.